http://cystrack.irnasa.csic.es

WELCOME TO CYSTRACK

HERACLES DATABASE ASSOCIATED TO SAMPLES OF RETROSPECTIVE CE PATIENTS

http://www.heracles-fp7.eu





Username & Password

http://cystrack.irnasa.csic.es

A username (your email address) and a password (generic) will be provided to each user

Interface language: es en

Restricted section

Enter your username (ei User	your username (email address provided) and password. User		Insert your credentials and click on "Log in"	
Password				
Remember me				_
	Log in			
Wellcome to Cystrack. In other problem, please fe asistencia.cystrack@roc		received. Y	hat you were trying to do and the error 'ou can, optionally, attach a screen print or any nation valuable for solving the error.	



Dashboard

When login in, this screen shows up.

Cystrack Patient Data * Documents *

Dashboard

Patient Data		
Patients	QAdd new	List
Samples	OAdd new	List
Sera	OAdd new	List
Images	Add new	List
Treatments	Add new	List

Documents	
Documents	List

Wellcome to Cystrack. In case of an error message or any other problem, please feel free to contact us to asistencia.cystrack@rodri.net. Describe what you were trying to do and the error received. You can, optionally, attach a screen print or any other information valuable for solving the error.





User information

dit "Mar	Siles"		Show Return to lis
ystem Informat	ion		
Email	mmar.siles@imasa.csic.es		
Password		Change your password and	
Repeat password		selected "Update"	
ser			
Firstname	Mar		
Lastname	Siles		
Center	IRNASA		
Country	Spain		
	Update Update and close		



Dashboard 1. DOCUMENTS

Cystrack Patient Data * Documen

Dashboard

Patients	Add new	List
Samples	OAdd new	List
Sera	OAdd new	List
Images	Add new	List
Treatments	CaAdd new	List

List

Wellcome to Cystrack. In case of an error message or any other problem, please feel free to contact us to asistencia.cystrack@rodri.net. Here, you can download the model Documents "Agreement for sample donation to HERACLES BIOBANK " and "Ethical consent" by clicking "List" (please, see next slide)

Interface language: es en Welcome, | Edit my data Logout



Dashboard 1. DOCUMENTS

Dashboard / Document List	Data 🛪 Documents 🛪				
Document Li	st				
Filters					
Name Description Dow					
Agreement for	samples donation to HERACLES BIOBANK		Download		
Ethical consent			Download		
1/1			2 results		
Provide the content of the second sec					

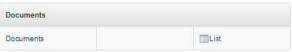
Dashboard 2. CREATE NEW PATIENT

Cystrack Patient Data - Documents -

Dashboard

Patients	OAdd new		
Bam <mark>ples</mark>	Add new	List	
Sera	OAdd new	List	
mages	Add new	List	
Freatments	Add new	List	

When a new patient is going to be inserted, select "Add new" in "Patients"



Wellcome to Cystradk. In case of an error message or any other problem, please feel free to contact us to asistencia.cystradk@rodri.net. Describe what you were trying to do and the error received. You can, optionally, attach a screen print or any other information valuable for solving the error. Interface language: es en Welcome, | Edit my data Logout

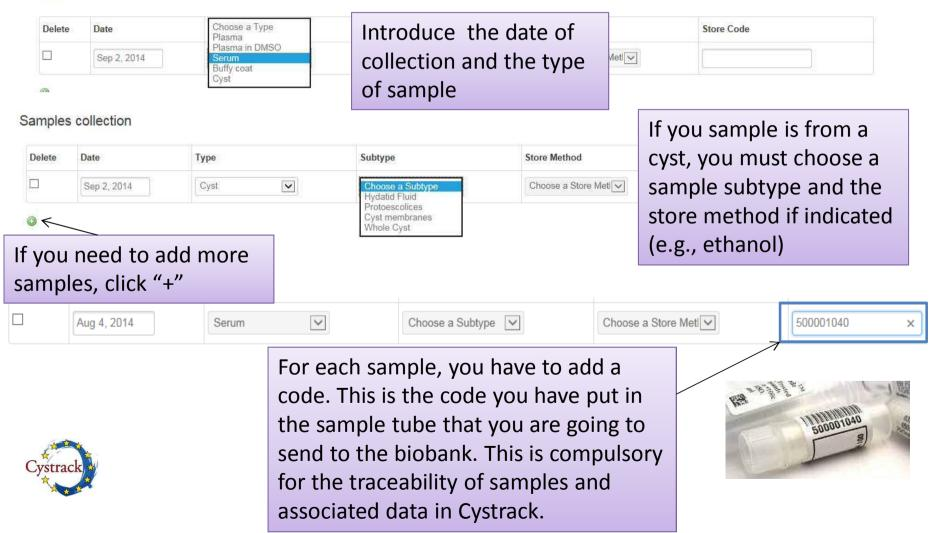
Cystrack Patient Data + Users + Documents +			
Dashboard / Patient List / New Patient			
Create			Return to list
Patient			
Country* Spain			
Postal Code 37001	1		
History No. Se3956)		
Birth Year * 1974 Pediatric			
Autochthonous case 🛛			1
+ Previous Cystic Echinococcosis		Fill in your patient's data.	
Clinical Data		r in in your patient 5 data.	
	New Case	Residual Cavity	
frestments	i erzezer Mi		
Samples collection			
0			
Serology (please also use imprection for patients in follow-up)			
Images (please also use this section for patients in follow-up)			
🔚 Fields with an asterisk are ma	indatory. If v	ou	
forget to fill in a required field	d, Cystrack w	/ill	
	-		
🔄 automatically mark in red tha	t box when	you ask	Return to list
		·	
Pate the database to "Create"			
Postal Code 37001	1		
History No. sososo	1		
Birth Year * 1974 Pedianc			
Autochthonous case 🛛			
+ Previous Cystic Echinococcosis			
Clinical Data			
Symptoms 🛛	New Case	Surgery Relapse	
Relapse after other	Persistence	Residual Cavity	
Samples collection			
•			
Serology (please also use this section for patients in follow-up)			
•			
Images (please also use this section for patients in follow-up)			
Treatments ("Clinical Management")			
Treatments ("Clinical Management")			

Previous Cystic Echinococcosis and Clinical data

Dashboard / Patient	t List / New Patient			
Create				Return to list
Patient				
Country *	Choose a Country			
Postal Code				
History No.				
Birth Year*	0	Pediatric		
Autochthonous case		Birth Country Choose a Country		
- Previous Cyst	ic Echinococcosis	<u></u>	_	
Treatment Year		If the patient had CE before, please fill in these		
Treatment Type	 Pharmacological Cystectomy Pericystectomy PAIR Aspiration No data 	fields. In "Treatmen type", tick more than one box if indicated. Both "Treatment year" and "Treatment Type" are self explanatory if you put the mouse on them.		
Clinical Data				
Symptoms		New Case	Surgery Relapse	Please, tick if indicated.
Relapse after other treatments		Persistence Cyst(s) unnoticed during diagnosis and/or treatment, and noticed later (for example, satellite lesions).	Residual Cavity	All fields are self explanatory i you put the mouse on them.

Samples collection

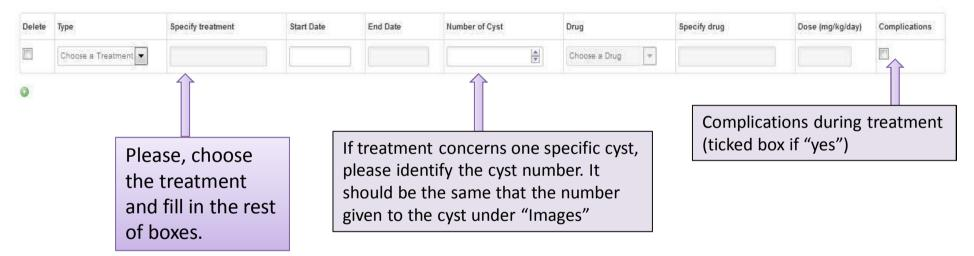
Samples collection



Images This is for internal use, please don't fill Images (please also use this section for patients in follow-up) Delete Date Sample Number of Cyst Technique Specify technics WHO Classificatio Specify locatio Complications File Sep 1, 2014 R ES 0003 C03 W O slor -US/Echography 😽 CET 2 Partone. Examinar. @ >3cm Signal Signal TAC. • CE4 Liver $\mathbf{\nabla}$ If the patient had more Enter the date than one cyst, please give a when the image Optionally, you can load a consecutive number to file here, with the image was taken corresponding to the each cyst entered date Please, fill in the consecutive fields: Technique = image technique (if you don't find the If the patient had technique under "Technique", you can specify it under "Specify technique") more than one WHO classification of the cyst cyst, please select Size of the cyst -"+" and fill in one Location of the cyst (if you don't find the location _ under "Location", you can specify it under "Specify row for each cyst location") Complications (ticked box is "yes")

Treatments

Treatments ("Clinical Management")





If the patient had more than one treatment, please select "+" and fill in one row for each treatment

Update and Delete

Images (please also use this section for patients in follow-up)

Delete	Date	Sample	Number of Cyst	Technique	Specify technique	WHO Classification	Size	Location
	Sep 2, 2014		1	TAC		CL 💌	≤3cm 🔽	Lung
			1	Choose a Technique		Choose a WHO Clas	Choose a Size 💌	Choose a Li
				Choose a Technique		Choose a WHO Clat	Choose a Size	Choose a Li
٥		-		nate a row the uare and the		ot been filled De deleted	in	

Treatments ("Clinical Management")

Delete	Туре	Specify treatment	Start Date	End Date	Number of Cyst	Drug	Specify drug	Dose (mg/kg/day)
V	Pharmacological		Sep 9, 2014	Sep 17, 2014	3	Albendazole 🗸		
0	Update	Update and close	•			a row that ha and click "Up		



Any time that you want to save your data, please click "Update"

EDITING PATIENTS

- When adding a new patient, the easiest way is to add all the information of the patient and associated samples in one go.
- To edit a patient, you can go to "Patient list" and choose one or more of the filters showed below to edit the data.

Filters		
History No.	•	
Postal Code	•	
Birth Year	•	

Cystrack can export data directly to excel

	A	В	С	D	E	F	G
1	Patient ID	Date	Code	Туре	Subtype	Store Method	Store Code
2	7	2014-08-14	R.ES.0002.D01	D			1
3	7	2012-04-12	R.ES.0002.P01	Ρ			2
4	7	2014-08-06	R.ES.0002.S01	S			3
5	7	2014-09-02	R.ES.0002.D02	D			4
6	7	2014-08-05	R.ES.0002.C03.P.F	С	Ρ	F	5
7	7	2014-09-09	R.ES.0002.D03	D			6
8	7	2014-09-01	R.ES.0002.C04.P.F	С	P	F	7
9	7	2014-09-01	R.ES.0002.C05.P.E	С	Ρ	E	8
10	10	2014-08-04	R.NL.0001.C01.M.P	С	M	Ρ	9
11	10	2014-08-04	R.NL.0001.S02	S			10
12	12	2014-09-02	R.ES.0003.C01.M.E	С	M	E	11
13	12	2014-09-02	R.ES.0003.C02.W	С	W		12
14	12	2014-09-02	R.ES.0003.C03.W	С	W		13
15	19	2014-09-09	R.AT.0001.D01	D			14
16	19	2014-09-09	R.AT.0001.S01	S			15
17	20	2014-09-03	R.BG.0001.C01.P.E	С	Р	E	16



If you are interested in having the data from your patients in this format, please contact us

