

Genetic fuzzy rule-based system using MOGUL learning methodology for energy consumption forecasting

Aria Jozi^a, Tiago Pinto^b, Isabel Praça^a, Francisco Silva^a, Brigida Teixeira^a, and Zita Vale^c

 ^a GECAD – Research Group on Intelligent Engineering and Computing for Advanced Innovation and Development – Polytechnic of Porto (ISEP/IPP), R. Dr. António Bernardino de Almeida, 431, P-4249-015 Porto, Portugal {arjoz, icp, fspsa, bccta, zav}@isep.ipp.pt
 ^b BISITE research group, University of Salamanca, Spain tpinto@usal.es
 ^c Polytechnic of Porto (ISEP/IPP), R. Dr. António Bernardino de Almeida, 431, P-4249-015 Porto, Portugal

KEYWORD ABSTRACT

Electricity consumption; Forecasting; Fuzzy rule based methods; MOGUL	This paper presents the application of a Methodology to Obtain Genetic fuzzy rule- based systems Under the iterative rule Learning approach (MOGUL) to forecast energy consumption. Historical data referring to the energy consumption gathered from three groups, namely lights, HVAC and electrical socket, are used to train the proposed approach and achieve forecasting results for the future. The performance of the proposed method is compared to that of previous approaches, namely Hybrid Neural Fuzzy Interface System (HyFIS) and Wang and Mendel's Fuzzy Rule Learning Method (WM). Results show that the proposed methodology achieved smaller fore- casting errors for the following hours, with a smaller standard deviation. Thus, the
	casting errors for the following hours, with a smaller standard deviation. Thus, the proposed approach is able to achieve more reliable results than the other state of the art methodologies.

1. Introduction

This paper is an extension of work originally presented in 2017 *IEEE Manchester PowerTech* (Jozi et al., 2017b).

Power and energy systems are being subject to a significant increase of uncertainty. This stochasticity is usually associated to the fast increase of the penetration of renewable generation sources, of intermittent nature, due to their dependency on natural conditions, such as solar intensity and wind speed. However, the uncertainty also plays a relevant role in the consumers side. The variability of consumption is associated to numerous factors, such as consumers' habits, the environmental temperature, luminosity, energy prices, etc. This makes electricity consumption forecasting crucial to enable dealing with the new paradigm of consumers' active participation in the power and energy system (Blumsack and Fernandez, 2012). Current forecasting methods are, however, not



suitable to deal with such a combination of input variables, with often highly variable influence on the outcomes – the actual energy consumption.

Time series forecasting is an attractive domain in the power and energy systems field, as it is essential to enable and adequate energy resources management. With the increase of renewable generation with an intermittent nature, and the consequent need for the increase in consumers' flexibility, forecasting energy generation and consumption, in addition to other factors, such as market prices, environmental variables, among many others, becomes crucial (Conejo, Antonio, Carrión Miguel, Morales, 2010). In this scope, regression approaches and Artificial Intelligence (AI) based methods, such as Artificial Neural Networks (ANN) are the most common approaches.

Several studies have been published related to energy consumption forecast. An approach based on data mining to forecast electricity consumption of a region, based on the meteorological conditions has been presented in (Kaur and Kaur, 2016). In this work, the data mining method is implemented using Artificial Neural Networks (ANN), and uses information about several variables such as temperature, humidity and public holiday on which electricity consumption depends, and the daily consumption values as the data.

In (Marwala and Twala, 2014) the author presents a study about Forecasting electricity consumption using historical electricity consumption in South Africa based on three deferent approaches, namely, Autoregressive Moving Average (ARMA) model, Neural networks and Neuro-fuzzy models. The final results prove that the Neuro-fuzzy models outperformed the neural network and ARMA models in terms of accuracy. And in (Sama-rawickrama et al., 2016), where the study provides accurate and efficient energy forecasting tool based on Support Vector Machine Regression (SVMR) and the results shows that in this approach the structure of the training set has significant effect to the accuracy of the prediction. Also in (Vinagre et al., 2015) the author applies an ANN in order to forecast the consumption of an office building. Most of these works achieve acceptable results. However, the integration of correlated external variables, which can aid the forecast of energy consumption, such as the influence of temperature, brightness, among others, is still insufficiently studied.

Also, several studies refer other forecasting methods to forecast the electricity consumption. The study in (Ozoh et al., 2014) introduces a modified Newton's model (MNM) to forecast electricity consumption. The variables considered in this research include electricity consumption for different months over the years and the results conclude that in a university there is a pattern for electricity consumption over the years. Consumption is high at certain periods and low at other periods and shows an upward trend for electricity consumption. The proposed technique can be referred to as an error corrector model, which is very efficient. Since MNM adjusts model complexity to match the complexity of the failure history by taking into consideration standard error estimates of past data, it can be more accurate than some commonly used predicting techniques. Also in (Jozi et al., 2016a) a Hybrid Neural Fuzzy Interface System (HyFIS) is used as the forecasting method to predict the electricity consumption of an office building. This study takes the advantage of using the environmental temperature of the related place as a second variable which may have influence on the electricity consumption, in order to train the forecasting method. The results show that using environmental temperature has a significant positive affection on the result of HyFIS method while forecasting the electricity consumption.

This paper proposes the use of a Methodology to Obtain Genetic fuzzy rule-based systems Under the iterative rule Learning approach (MOGUL) methodology (GFS.FR.MOGUL) to forecast energy consumption of an office building. The objective of this study is to forecast a better profile of the energy consumption for the following hours. Results from the proposed approach are compared to those achieved in previous studies, using different techniques, namely two fuzzy based systems: A Hybrid Neural Fuzzy Inference System (HyFIS) (Jozi et al., 2016a), and the Wang and Mendel's Fuzzy Rule Learning Method (WM) (Jozi et al., 2016b)e.g. to take advantage of the full potential of flexibility from consumers and to support the management from operators. With this need, several methodologies for electricity forecasting have emerged. However, the study of correlated external variables, such as temperature or luminosity, is still far from adequate. This paper presents the application of the Wang and Mendel's Fuzzy Rule Learning Method (WM; and also the results of (Jozi et al., 2017a), where several fuzzy rule based forecasting methods are used to predict the electricity consumption of an office building located in Palaiseau France. The case study is based on data referring to the electricity consumption of a campus building of ISEP/GECAD.

Aria Jozi, Tiago Pinto, Isabel Praça, Francisco Silva, Brigida Teixeira, and Zita Vale Genetic fuzzy rule-based system using MOGUL learning methodology for energy consumption forecasting



ADCAIJ: Advances in Distributed Computing and Artificial Intelligence Journal Regular Issue, Vol. 8 N. 1 (2019), 55-64 eISSN: 2255-2863 - http://adcaij.usal.es Ediciones Universidad de Salamanca - cc BY NC DC After this introductory section, section 2 presents the formulation and explanation of the proposed approach, section 3 presents the achieved results and discusses their comparison to the results achieved by previous methods. Finally, section 4 presents the most relevant conclusions and contributions of this work.

2. Material and Methods

This paper implements a genetic fuzzy system for fuzzy rule learning based on the MOGUL methodology (GFS.FR.MOGUL) to forecast the electricity consumption of an office building. The electricity consumption from building N of the Research Group on Intelligent Engineering and Computing for Advanced Innovation and Development (GECAD) research center located in ISEP/IPP, Porto, Portugal has been chosen to be used in this work. These data is collected and stored through SOICAM (SCADA Office Intelligent Context Awareness Management) (Gomes et al., 2014), a system that is used to manage and simulate the GECAD campus microgrid. GFS.FR.MOGUL approach has been developed based on R programming language. The implementation details and results of this work are discussed and compared in the following sections.

2.1. GFS.FR.MOGUL methodology

Genetic fuzzy systems for fuzzy rule learning based on the MOGUL methodology (GFS.FR.MOGUL) is a forecasting method that implements a genetic algorithm determining the structure of the fuzzy IF-THEN rules and the membership function parameters. Two general types of fuzzy IF-THEN rules are considered:

- Descriptive rules;
- Approximate/free semantic approaches.

In the first type the linguistic labels illustrate a real-world semantic and the linguistic labels are uniformly defined for all rules. In contrast, in the approximate approach there is any associated linguistic label.

Modeling a fuzzy IF-THEN rule on a chromosome which consists of the parameter values of the membership function shows that every rule has the own membership function values. A population contains many such generated chromosomes, based on the iterative rule learning approach (IRL). IRL means that the chromosomes will be generated one by one, taking into account the fitness value and covering factor, until there are sufficient chromosomes in the population. After having obtained the population, the genetic algorithm is started, using the genetic operators' selection, mutation, and crossover (Riza et al., 2015).

Many important statistical properties have to be considered by the Fuzzy Rule Base (FRB) in order to obtain an FRB System FRBS presenting good behavior (Dimiter Driankov, Hans Hellendoorn, Michael Reinfrank, L. Ljung, R. Palm, B. Graham, 1996). In the Generated Fuzzy Rule Bases (GFRB) obtained from MOGUL, there will be consider the satisfaction of two of these statistical properties, which are:

- Completeness
- Consistency

As an inductive approach to building GFRBSs is considered, both properties will be based on the existence of a training data set, Ep, composed of p numerical input-output problem variable pairs. These examples will present the following structure (1):

$$e_{l} = (ex_{1}^{l}, ex_{2}^{l}, \dots, ex_{n}^{l}, ey^{l}), \quad l = 1, \dots, p$$
(1)

2.1.1. Completeness of a Fuzzy Rule Base

As it is explained in (Cordón et al., 1999), it is clear that an FRBS most be always able to infer a proper output for all possible system input. This property is called τ -completeness in the field of inductive learning and it may

be mathematically formulated using a real value t by means of the following expressions (2), (3), (4) (Herrera et al., 1998):

$$C_R(e_l) = \bigcup_{i=1\dots t} R_i(e_l) \ge \tau, \quad l = 1, \dots, p$$
⁽²⁾

$$[R_i(e_l) = * (A_i(ex^l), B_i(ey^l))]$$
(3)

$$A_{i}(ex^{l}) = * (A_{i1}(ex^{l}_{1}), \dots, A_{in}(ex^{l}_{n}))$$
(4)

Where * is a t-norm, and Ri() is the compatibility degree between the rule Ri and the example . Given an FRB composed of T fuzzy rules Ri, the covering value of an example is defined as (5):

$$CV_R(e_l) = \sum_{i=1}^{T} R_i(e_l)$$
(5)

And the following condition (6) is required:

$$CV_R(e_l) \ge \epsilon, \quad l = 1, \dots, p$$
 (6)

A good FRB must satisfy both the conditions presented above, to verify the τ -completeness property and to achieve an appropriate final covering value.

2.1.2. Consistency of a Fuzzy Rule Base

A generic set of IF-THEN rules is consistent if it does not contain contradictions. It is necessary to relax the consistency property to consider the fuzzy rule bases. And it will be done by means of the positive and negative examples concepts (Gonzalez and Perez, 1998). Equations (7) and (8) are the examples of the positive and negative set for the rule.

Positive:

$$E^+(R_i) = \left\{ e_l \in \frac{E_p}{R_i(e_l)} \ge 0 \right\}$$
⁽⁷⁾

Negative:

$$E^{-}(R_{i}) = \left\{ e_{l} \in \frac{E_{p}}{R_{i}(e_{l})} = 0 \text{ and } A_{i}(ex^{l}) > 0 \right\}$$
(8)

and by giving the value k [0,1] and equations (9) and (10):

$$n_{R_i}^+ = |E^+(R_i)| \tag{9}$$

$$n_{R_i}^- = |E^-(R_i)| \tag{10}$$

we get that:

$$R_i \text{ is } k - \text{consistent when } n_{R_i}^- \le k \cdot n_{R_i}^+ \tag{11}$$

Aria Jozi, Tiago Pinto, Isabel Praça, Francisco Silva, Brigida Teixeira, and Zita Vale Genetic fuzzy rule-based system using MOGUL learning methodology for energy consumption forecasting

58

So, the way to incorporate the satisfaction of this property in the designed GFRBSs is to encourage the generation of k-consistent rules. Those rules not verifying this property will be penalized so as not to allow them to be in the FRB finally generated.

In this work the GFS.FR.MOGUL method is implemented in R programming language using FRBS package (Riza et al., 2015). FRBS is a R based package that include the implementation of 15 fuzzy rule based forecasting methods. While running the GFS.FR.MOGUL method by this package there are 6 variables that need to be specified. The Table 1 presents these variables as well as the used values for these variables during this work.

Variable	Description	Used value			
Persen_cross	The probability of crossover	0.6			
Persen_mutant	The probability of mutation	0.3			
Max.iter	x.iter The maximal number of iterations				
Max.gen	The maximal number of generations of the genetic algorithm	10			
Max.tune	The maximal number of tuning iterations	10			
Epsilon	The boundary of covering factor	0.4			

Table 1: Required variables to run the GFS.FR.MOGUL

2.2. Data base description

This study uses the SQL server of GECAD research center located in ISEP/IPP, Porto, Portugal. This server includes several databases with the electricity information of GECAD campus buildings. The database of building N of this research center has been used in this work. This building has five energy meters, and each of them stores the electricity consumption data of one specific part of the building with 10 seconds time interval.

A java based application has been developed in this implementation. Which collect the data from the SQL server and calculate the average of the total electricity consumption of the building N – ISEP/GECAD per each hour. This application also creates a new .csv file in a format that can be used as the input of the forecast method.

3. Results and discussion

This work studies on a forecasting approach in order to create a more reliable profile for the electricity consumption in the following hour. In this order, the GFS.FR.MOGUL forecasting method has been chosen to predict the electricity consumption value. The value of the electricity consumption of the intended place during the past 10 days is used to train the GFS.FR.MOGUL method in order to predict the consumption of the next hour.

A java programming language based application has been developed to collect the data from the GECAD SQL server database. The building has 5 energy meters for different parts. The java application receives the recorded consumption of every energy meter and calculates the total energy consumption of the building as well as the average consumption for every hour. The Figure 1 presents a brief perspective of the data sources and data collection of this work.

For every forecasted value the GFS.FR.MOGUL method receives a set of three tables as the input. which are: (i) Testing input, (ii) Training input, and (iii) Training output. The testing input table is the main input of the methods and includes the average of total energy consumption of the building for each hour from last 24 hours before the forecast hour. Table 2 shows a summarized testing input table in case of forecasting the 12:00 of 16/3/2016.

Date	15/3/2016		16/3/2016
Hour	12:00	•••	11:00
Energy Consumption (W)	1898.15		3424.76

Table 2: Summarized testing input table to forecast the 12hour of 16/3/2016

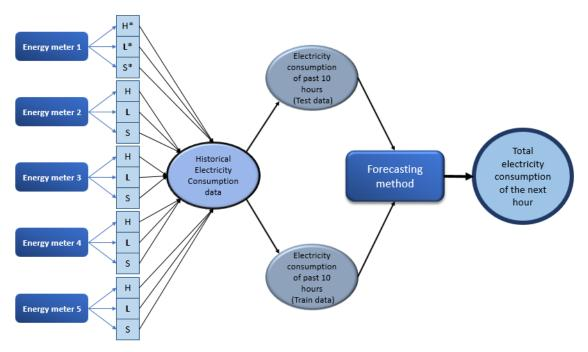


Figure 1: Perspective of the data sources and data collection *H: Air conditioning systems, L: Lights, S: Sockets

The other two tables are used in order to train the GFS.FR.MOGUL method and generate the FUZZY rules. The training input table has the same set of the data as the testing input table but from the last 10 days before the forecasting day. Also, the training output table includes the energy consumption values of the same hour of the target hour from last 10 days. By these two training tables, to forecast every value the GFS.FR.MOGUL method will be trained 10 times by the data from the last 10 days before the target day.

According to equation (1) in this case p is 10 and every set of data from training input table correspond a set of where every value from training output table is the .

In order to test this method, the energy consumption of a total of 12 hours, namely from 12:00 until 23:00 of 16/3/2016, have been forecasted. These hours are chosen because they refer to the hours of greatest activity in the building (higher variation in consumption), thus being the most interesting hours to be forecasted. The MAPE (Mean Absolute Percent Error) error calculation formula is used to compare the forecasted values and the real values of each hour.

Table 3 shows the forecasted value for these 12 hours by the GFS.FR.MOGUL method and the real consumption values of each hour, including the MAPE error for each of the forecasted values.



Hour	12:00	13:00	14:00	15:00	16:00	17:00	18:00	19:00	20:00	21:00	22:00	23:00
Consumption (W)	2248	2254	2450	2676	2580	2018	1888	1625	1272	1253	1257	1229
Forecasted value by GFS. FR.MOGUL	1956	2251	2363	2311	2155	2226	1958	1876	1482	1237	1125	1350
MAPE error (%)	12.96%	0.12%	3.55%	13.65%	16.49%	10.30%	3.69%	15.48%	16.55%	1.30%	10.47%	9.88%

 Table 3: Results of forecasting the electricity consumption of 12 hours of 16/3/2016

 by GFS.FR.MOGUL method

During these 12 hours, the largest error belongs to the hour 20 by 16.55% and the lowest error is 0.12% for the hour 13. And also, the average error of these forecasted values is 9.54%.

Many works have been published about forecasting the electricity consumption based on fuzzy rules methods. The work presented in (Jozi et al., 2016a) studies about the forecasting of electricity consumption based on the Hybrid Neural Fuzzy Interface System (HyFIS), and in the (Jozi et al., 2016b)e.g. to take advantage of the full potential of flexibility from consumers and to support the management from operators. With this need, several methodologies for electricity forecasting have emerged. However, the study of correlated external variables, such as temperature or luminosity, is still far from adequate. This paper presents the application of the Wang and Mendel's Fuzzy Rule Learning Method (WM the electricity consumption has been forecasted by Wang and Mendel's Fuzzy Rule Learning Method (WM). Both of these works forecast the electricity consumption of an office building in a total of 12 hours of an official day. The average MAPE error of these 12 hours for the HyFIS method is 12.42% and this average for the WM method is 18.41%. Which shows that the GFS. FR.MOGUL method by the average of 9.54% has a better performance than the other two fuzzy rule based methods.

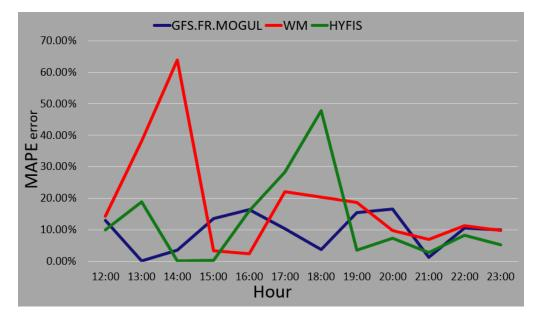


Figure 2: Comparison between the results of HyFIS (Jozi et al., 2016a), WM (Jozi et al., 2016b)e.g. to take advantage of the full potential of flexibility from consumers and to support the management from operators. With this need, several methodologies for electricity forecasting have emerged. However, the study of correlated external variables, such as temperature or luminosity, is still far from adequate. This paper presents the application of the Wang and Mendel's Fuzzy Rule Learning Method (WM and the proposed GFS.FR.MOGUL

Aria Jozi, Tiago Pinto, Isabel Praça, Francisco Silva, Brigida Teixeira, and Zita Vale Genetic fuzzy rule-based system using MOGUL learning methodology for energy consumption forecasting As Figure 2 shows, the forecasting error of GFS.FR.MOGUL presents less variation than the other two methods. This means that the results of the GFS.FR.MOGUL method during these hours are more reliable than the other results. Table 4 shows the value of the Standard deviation between errors of these three forecast methods.

Forecast Method	Forecast Error Standard Deviation (%)
HyFIS	13.90%
WM	17.32%
GFS.FR.MOGUL	5.95%

Table 4: Standard deviation between errors of HyFIS, WM and GFS.FR.MOGUL

As the Table 4 presents, the GFS.FR.MOGUL method has the lowest Standard deviation between his errors, compare to other two methods. It proves that the possibility of having a large error by the GFS.FR.MOGUL is less than the HyFIS and WM and it makes this method more trustable. This building includes 5000 m² of laboratories out of which 3600 m² are clean rooms, and the rest is mainly composed of offices and meeting rooms.

In the (Jozi et al., 2017a) has been presented a study which also uses the same three used fuzzy rule based forecasting methods in order to predict the electricity consumption of the TRT building located in Palaiseau France. 12 hours of an official day (form 12h to 23h of 20/12/2013) has been chosen as the target hours in this work. The Table 5 presents the forecasted values during these hours for electricity consumption of TRT building.

Hour	12:00	13:00	14:00	15:00	16:00	17:00	18:00	19:00	20:00	21:00	22:00	23:00
Consumption (W)	1700	1659	1616	1606	1619	1702	1607	1489	1498	1480	1493	1507
GFS.FR.MO- GUL	1686	1658	1686	1600	1668	1710	1705	1580	1541	1528	1512	1521
HyFIS	1692	1649	1678	1686	1747	1716	1535	1425	1449	1454	1430	1434
WM	1697	1634	1709	1705	1771	1710	1535	1431	1451	1454	1430	1434

Table 5. Forecasted values for the electricity consumption of the TRT building (Jozi et al., 2017a)

As it is visible in the Table 5, the electricity consumption of TRT building during 12 hours of an official day has less variation that the electricity consumption of the building N during a day. The standard deviation of the real electricity consumption of the TRT building during the presented hours is 80.43 W while this value for the building N is 530.69W. It is clear that when the value of the real electricity consumption has less variation during different hours, the forecasting methods are able to predict more reliable values. The Figure 3 presents a comparison between the average MAPE errors of the forecasted values by GFS.FR.MOGUL, HyFIS and WM forecasting methods for the electricity consumption of the TRT building and building N.



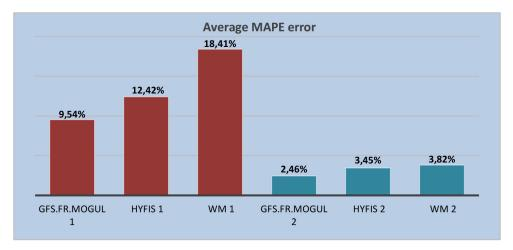


Figure 3 - Figure 4: Average MAPE errors of the forecasted electricity consumption values of TRT building and N building

1-Errors of forecasting the electricity consumption of building N 2- Errors of forecasting the electricity consumption of TRT building

As the Figure 3 presents, while forecasting the electricity consumption of the TRT building the errors are much lower than the errors of forecasting the electricity consumption of the building N. During the day the TRT building has a more stable value of the electricity consumption and in the peak hours of consumption this value does not have a large difference to the consumption of the other hours. In the other hand, the electricity consumption value in the peak hours and the other hours. So, as it is visible by the results while the variation of the consumption is lower, the forecasting methods provide a more reliable forecasted values for electricity consumption. However, in both cases the GFS.FR.MOGUL method by 9.54% for the building N and 2.46% for the TRT building presents the most trustable values comparing to the other two fuzzy rule based methods.

4. Conclusions

This paper addresses the use of a genetic fuzzy systems for fuzzy rule learning based on the MOGUL methodology to forecast the electricity consumption of an office building in the following hours. This method uses the value of the electricity consumption from last hours to preview this value for the next hour.

By comparing the results of the GFS.FR.MOGUL method to the results of some other previous works it is concluded that this method can present a better electricity consumption profile for the following hours. The presented results in this paper in comparison to the results of some other fuzzy rule based methods, namely Hy-FIS and WM, are more reliable and all calculated errors ate closer to the average error. In other methods, there is usually a large deference between some calculated errors and the average error of the method. These results show that the GFS.FR.MOGUL method by the average MAPE error of 9.54% is more trustable than the other fuzzy rule base methods. Also, the standard deviation of the forecasting errors of these three methods shows that, the GFS.FR.MOGUL by 5.95% has the lowest standard deviation. It proves the results of this method are more stable and the possibility of having a large error for an hour is less that the other methods. In addition, these results have been compared to the results of a study which also uses the fuzzy rule based methods to predict the energy consumption of a different building. In both cases the GFS.FR.MOGUL provides a more trustable profile for the electricity consumption. The results of these two studies proves that the forecasting methods are able to predict a more reliable value when the electricity consumption value of the intended place is more stable during different hours of the day.

Aria Jozi, Tiago Pinto, Isabel Praça, Francisco Silva, Brigida Teixeira, and Zita Vale Genetic fuzzy rule-based system using MOGUL learning methodology for energy consumption forecasting As future work forecasting the electricity consumption for the longer terms such as next days and weeks will be considered as well as studies about the influence of using other variables namely as temperature and humidity on the accuracy of the forecasting the electricity consumption by fuzzy rule based methods.

5. Acknowledgements

This work has been developed under the European Union's Horizon 2020 research and innovation programme under the Marie Sklodowska-Curie grant agreement No 641794 (project DREAM-GO).

6. References

Blumsack, S., and Fernandez, A., 2012. Ready or not, here comes the smart grid!, Energy.

- Conejo, Antonio, Carrión Miguel, Morales, J., 2010. Decision Making Under Uncertainty in Electricity Markets. Cordón, O., Del Jesus, M.J., Herrera, F., and Lozano, M., 1999. MOGUL: a methodology to obtain genetic fuzzy rule-based systems under the iterative rule learning approach. Int. J. Intell. Syst. 14, 1123-1153.
- Dimiter Driankov, Hans Hellendoorn, Michael Reinfrank, L. Ljung, R. Palm, B. Graham, A.O., 1996. An Introduction to Fuzzy Control.
- Gomes, L., Faria, P., Morais, H., Vale, Z., and Ramos, C., 2014. Distributed, agent-based intelligent system for demand response program simulation in smart grids. IEEE Intell. Syst. 29, 56-65.
- Gonzalez, A., and Perez, R., 1998. Completeness and consistency conditions for learning fuzzy rules. Fuzzy Sets Syst. 96, 37-51.
- Herrera, F., Lozano, M., and Verdegay, J.L., 1998. A Learning Process for Fuzzy Control Rules using Genetic Algorithms. Informatica.
- Jozi, A., Pinto, T., Praça, I., Ramos, S., Vale, Z., Goujon, B., and Petrisor, T., 2017a. Energy Consumption Forecasting using Neuro-Fuzzy Inference Systems : Thales TRT building case study. In: 2017 IEEE Symposium Series on Computational Intelligence (SSCI).
- Jozi, A., Pinto, T., Praca, I., Silva, F., Teixeira, B., and Vale, Z., 2016a. Energy consumption forecasting based on Hybrid Neural Fuzzy Inference System. In: 2016 IEEE Symposium Series on Computational Intelligence (SSCI). pp. 1-5.
- Jozi, A., Pinto, T., Praça, I., Silva, F., Teixeira, B., and Vale, Z., 2016b. Wang and Mendel's Fuzzy Rule Learning Method for Energy Consumption Forecasting considering the Influence of Environmental Temperature. In: Giis 2016.
- Jozi, A., Pinto, T., Praça, I., Silva, F., Teixeira, B., and Vale, Z., 2017b. Energy Consumption Forecasting using Genetic fuzzy rule-based systems based on MOGUL Learning Methodology. PowerTech 2017 703689.
- Kaur, N., and Kaur, A., 2016. Predictive modelling approach to data mining for forecasting electricity consumption. Proc. 2016 6th Int. Conf. - Cloud Syst. Big Data Eng. Conflu. 2016.
- Marwala, L., and Twala, B., 2014. Forecasting electricity consumption in South Africa: ARMA, neural networks and neuro-fuzzy systems. 2014 Int. Jt. Conf. Neural Networks 3049-3055.
- Ozoh, P., Abd-Rahman, S., Labadin, J., and Apperley, M., 2014. A Comparative Analysis of Techniques for Forecasting Electricity Consumption. Int. J. Comput. Appl. 88, 8-12.
- Riza, L.S., Bergmeir, C., Herrera, F., and Benítez, J.M., 2015. {frbs}: Fuzzy Rule-Based Systems for Classification and Regression in {R}. R Packag. version 3.1-0.
- Samarawickrama, N.G.I.S., Hemapala, K.T.M.U., and Jayasekara, A.G.B.P., 2016. Support Vector Machine Regression for Forecasting Electricity Demand for Large Commercial Buildings by using Kernel Parameter and Storage Effect. 2Nd Int. Mercon 2016 Moratuwa Eng. Res. Conf. 162-167.
- Vinagre, E., Gomes, L., and Vale, Z., 2015. Electrical Energy Consumption Forecast Using External Facility Data. In: 2015 IEEE Symposium Series on Computational Intelligence. IEEE, pp. 659-664.

